

The Future of Low-carbon Housing

ESG Webinar hosted by Morgan Stanley November 9, 2020

Challenges and Opportunities from Three Megatrends

AIVONOVIA



An increasing part of the population is moving into urban areas

We are providing apartments at fair price levels to a growing urban population

Our products and services give more than one million people an affordable home in their apartment and neighborhood



Ca. 1/3 of greenhouse gas emissions are related to real estate



An increasing share of the population is 65+ years

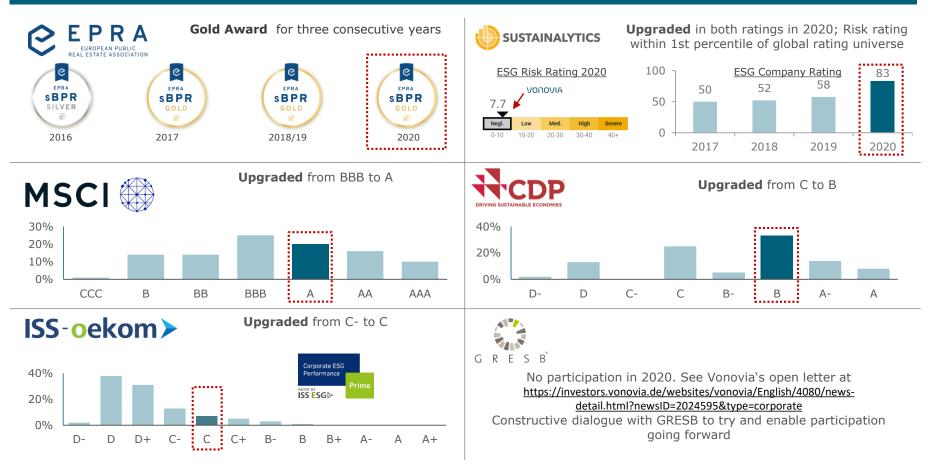
We are a driving force of the industry and have embarked on a climate path that will result in a CO₂ neutral portfolio by 2050 The energy-efficient modernization of the housing stock and innovative solutions for carbon neutral residential neighborhoods are paramount for achieving climate protection targets We are preparing at one third of all apartments that become vacant for elderly tenants

Demographic changes require refurbishing apartments to enable an ageing population to stay in their homes with little or no assistance for longer

Our scale, sustainable business model and access to capital markets enable us to assume a leading role in our industry for finding and implementing solutions.

VONOVIA

ESG Ratings

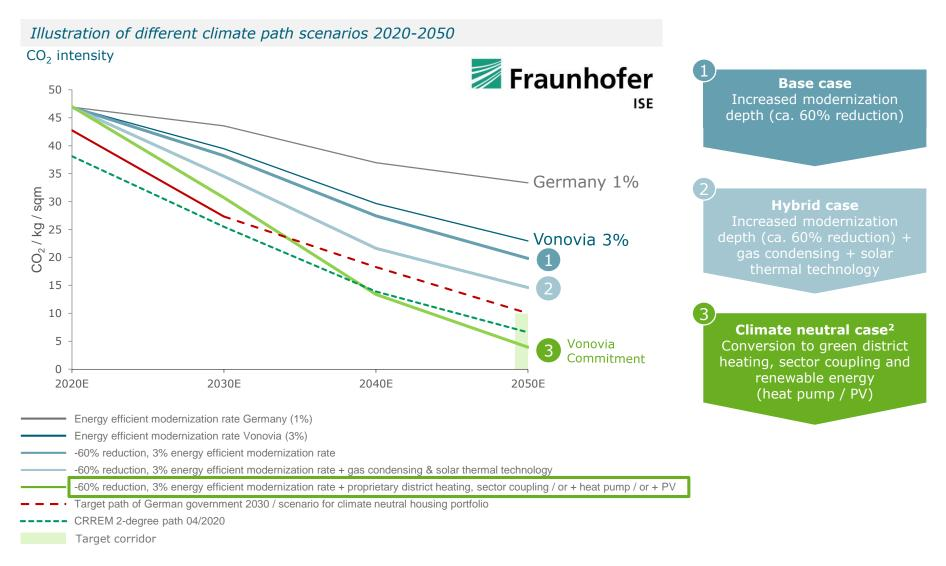


ESG Indices

Vonovia is a constituent of various ESG indices, including the following: DAX 50 ESG, STOXX Global ESG Leaders, EURO STOXX ESG Leaders 50, STOXX Europe ESG Leaders 50.

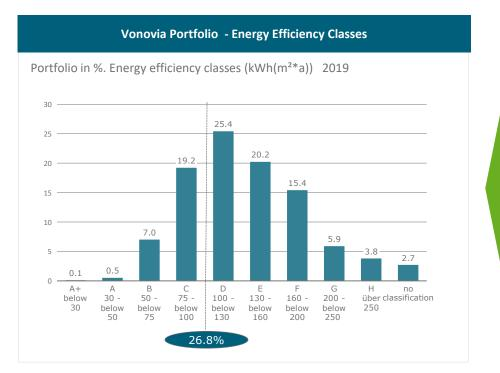
Vonovia's Climate Path towards CO₂ Neutrality through Continued Modernization, Renewable Energy and Sector Coupling

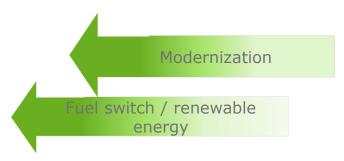
AIVONOV



Note: This climate path refers to the German portfolio; we are in the process of developing separate climate paths for the portfolios in Austria and Sweden. Source: Fraunhofer ISE modelling of Vonovia portfolio. Reduction of energy need of 160 kWh towards 60% through the following measures: Building envelope (insulated facade, windows) to become KFW Standard 100-70; scenarios 2 and 3 include the simulation of a change of energy sources. ² In order to achieve the climate neutral case certain regulatory adjustments still need to be made and not all of the technological concepts have been fully developed yet.

The Future of Low-carbon Housing. ESG Webinar, Nov. 9, 2020





Vonovia's Climate Strategy

- > Energy-efficient modernization of ca. 3%
- Continue building modernization with even greater depth (up to 60%)
- Additional efficiency gains from fuel switch
 & renewable energy:
 - > Green district heat
 - > New technologies
 - Sector coupling in the neighborhood (PV & mobility)
- New construction: CO₂ optimized, use of renewable energy (energy efficiency class A and better)

Source: Vonovia Sustainability Report 2019

Technologies for Reaching Climate Path Objectives Innovation for CO₂-neutral Heat Generation

VONOVIA

Existing technologies

Innovation for CO₂-neutral Heat Generation

- Continue energy efficient building modernization with a 60% reduction rate for postrefurbishment energy need
- Replacement of oil heating systems with gas condensing boilers
- > Hybrid heating (combination of condensing boilers and solar, renewable)
- > Heat pumps
- > Green district heat
- > Sector coupling

Tomorrow's Energy Center

- Construction of a proprietary research center in Bochum Weitmar to develop renewable energy systems
- > Integration of technologies such as fuel cells, electrolyzer, etc.
- The objective is to evaluate different technologies in terms of economic and ecological impact with a view to roll them out in other neighborhoods of our portfolio

Energiesprong – Serial Refurbishment

- Concept for cost-neutral modernization by combining serial refurbishment and the integration of renewable heat and electricity
- First pilot in Bochum about to be implemented;
- > Additional pilots planned until 2024

Pellet Heating Project

- Pellet heating is almost climate neutral
- Particularly suitable in connection with local district heating
- Pellet costs are similar to gas costs; heating plants are more expensive
- > When subsidized, pellet heating is a viable ecological and economically feasible alternative
- > First concepts for potential pilots underway

Hydrogen Technology

- Decentralized generation of green hydrogen via PV
- > Areas of application:
 - Hydrogen storage for subsequent heat generation
 - Disposal of hydrogen
- Technology currently still too expensive; a growing market is expected to lead to substantial cost reductions, rendering H₂ economically feasible



Five Areas of Action to Achieve CO₂-neutral, Energy-autonomous Neighborhoods for a Decentralized Energy Revolution

VONOVIA

	KTIVEN NEUTRALEN ENS	As a leader for climate protection in the residential sector Vonovia hosted the climate conference "Outlook for Climate- neutral Living" in Berlin on October 1, 2020.			
			۶ <u>۲</u>	A	
Renovation rate	Renewables	System change	Mobility	Stakeholders	
 > Increase renovation rate and enable <i>Energiesprong</i> (energy efficiency leap) through high- quality, swift, and affordable renovation > Spread between gas and electricity needs to be further reduced to enable electricity-based, low CO₂ heat supply 	 > Include landlord-to- tenant electricity in recoverable expenses > Resi sector needs to be included in national Hydrogen Strategy 	 > Accelerate conversion of the electrical energy system > Modify regulation to support decentraliz- ed electricity production > Promote new energy markets for the financing of flexible electricity generators 	 Accelerate charging infrastructure and market availability of e-vehicles thorough tailored subsidy programs for resi sector Establish standards for technical connection needs of grid operators plus grandfathering clause for installing charging stations 	 > Simplify landlord- to-tenant electricity models in resi sector > Raise awareness why we need energy transition > Facilitate landlord- to-tenant electricity in multifamily housing 	

- Three essentials
- Continued modernization rate
- Adequate subsidy regime
- No grid fees or surcharges on decentralized and self-generated electricity

Vonovia is in the process of developing and implementing a Sustainability Performance Index with quantitative, non-financial KPIs and medium-term targets until 2025.

	> CO_2 reduction in the portfolio	
Specific annual	> Energy-efficient new constructions	
improvement	> Volume of senior-friendly apartment refurbishments	Sustainability Performance
targets for each	> Customer satisfaction	Index
score	> Employee satisfaction	
	> Workforce gender diversity	

ext st	12/2020	Supervisory Board to decide on new management remuneration scheme to be presented to the 05/2021 AGM for approval
	03/2021 (FY 2020 results)	Updated Management System and reporting of 2019 and 2020 actuals plus 2021 guidance
	04/2021 (2020 Sustainability report)	Sustainability Performance Index roadmap and targets for 2025
	05/2021 (AGM)	Resolution on new management remuneration scheme

The Future of Low-carbon Housing. ESG Webinar, Nov. 9, 2020

VOUOAI

Transforming the EU's economy for a sustainable future The European Green Deal

Renovation Wave will address decarbonization & renovation rates and tackle the underlying barriers for improving energy efficiency.

The Objectives are to contribute to EU climate targets by

- > New Target 55% CO₂ Reduction by 2030 (against 1990);
- > 35 million building units renovated by 2030;
- > At least doubling the annual rate of energy-efficient renovations of currently 1% of residential and nonresidential buildings by 2030 and fostering deep energy renovation;
- Creating up to 160,000 green jobs in the building sector until 2030.

Renovation Wave – Vonovia's Position on Main Topics

νοπονια

EU approach	Benefits	Challenges	Vonovia position
 Doubling modernization rate (to 2%): accelerate modernization by 2030 	 Major economic recovery plan Necessary to be compliant with Paris Climate Accord targets 	 Cost-intensive and only feasible for large companies Vonovia is at 3% modernization rate 	Ø
 Combination of modernization & fuel switch 	 Accelerated integration of renewable energies 	 Integration of decentralized renewable energy systems 	
 Expansion of decentralized renewable energies 	 Real estate industry as producer and supplier of decentralized renewable energy: new markets No fee on self-regenerated renewable energies 	 > Obstacles in German legislation, e.g. landlord-to-tenant electricity and accounting for "green" electricity in building sector > Reduction of grid fees and charges especially for decentralized energy 	
Focus on neighborhood/ sector coupling	Enables decentralized energy system transformation by creating synergies and efficiency gains	 Electrification of heating market will be challenging: needs technology openness and technology leaps 	
 Expand funding opportunities / access to public subsidies 	 Ensures socially acceptable climate protection (affordable for tenants) 	 > Usability/enabling access also for large companies, hurdles of subsidy law and government aid regulation > Simplified access necessary 	Ø
 Stricter regulations and minimum energy performance standards 	 Change in EPC requirements (<i>Energieausweise</i>) and better comparability Focus on CO₂-intensity, not only on energy 	> Additional red tape (minimum requirements; digital logbooks etc.) slows down and complicates the process	0

Source: https://ec.europa.eu/energy/sites/ener/files/eu_renovation_wave_strategy.pdf

The Future of Low-carbon Housing. ESG Webinar, Nov. 9, 2020

VNA is monitoring the criteria of Green Bond emissions/ standards Relevant criteria for the Green Bond Standard can be aligned with Vonovia Portfolio:

- New construction: Prime energy demand must be lower than 20% than national net-zero-energy-building (NZEB) defined by GEG / EnEV 2016
- > Existing building belongs to the top 15 % of the local existing stock (Primary Energy Demand of the building must be within the top 15%¹) / Renovated buildings - Efficiency ≥ 30 % better after renovation

Requirements to report non-financial information in annual report for large listed property companies

- > VNA committed to comprehensive non-financial reporting, including nonfinancial declaration in annual report
- > No need for a new or separate European Reporting Standard; better to improve existing reporting standards (like NFRD/German CSR-RUG, GRI, TCFD, International Accounting Standards IAS)

 $^{\rm 1}$ Linked to local EPC / Definition of local Stock - Proxy Efficiency class B to C.

The Future of Low-carbon Housing. ESG Webinar, Nov. 9, 2020

Sustainable Finance

Strategy on

EU

Green Bond Standards

NFRD Reporting

Initiative

VOUOAIN

Rene Hoffmann Head of Investor Relations

+49 234 314 1629 rene.hoffmann@vonovia.de Catrin Coners Head of Sustainability & Strategy

+49 234 314 1642 catrin.coners@vonovia.de

www.investors.vonovia.de

νοπονια

Energy Innovation Center Bochum Weitmar

- In partnership with renowned Fraunhofer institutes, Vonovia is implementing a three-year hands-on innovation project as part of Open District Hub e. V. in our neighborhood in Bochum-Weitmar to develop and test new technologies in ongoing operations.
- > The aim of the project is to supply the neighborhood with electricity and heating that is as carbon-neutral as possible. We aim to achieve this by linking the energy sectors via a central platform.
- A smart, self-learning energy management system then ensures that the right energy is distributed to tenants when they need it at electric charging stations, in the form of electricity for tenants' own households or in the form of heating.

Level		Measure		
Apartment	1	Implementation of measures that do not involve any structural intervention, e.g., optimized heating system settings		
	2	Digitalization of buildings and apartments, e.g., to feature smart meters		
Building	3	Energy-efficient refurbishment, e.g., measures relating to the building shells and heating systems		
	4	Infrastructure for e-mobility, e.g., charging stations and e-wall sockets		
	5	Sustainable energy supply, e.g., photovoltaic systems for tenant electricity		
	6	Building digitalization and networking		
Neighborhood	7	Sector coupling (heat, electricity, mobility, etc.) in the neighborhood via digital platform		
Neighborhood	8	Storage and distribution of energy generated in a decentralized structure enables on-site consumption		
	9	Promotion of biodiversity		



AIVONOVIA

TCFD | TASK FORCE ON CLIMATE-RELATED FINANCIAL DISCLOSURES

	> Board responsibility for climate action, defines strategy and targets and monitors progress			
Governance	> Central Department Sustainability/Strategy to coordinate measures			
	> ESG Score as central management KPI including CO ₂ -Intensity			
	 CO₂ reduction in building stock & construction defined as major drivers for business strategy 			
Strategy	> High modernization rate of \geq 3% p.a. and fuel-switch to renewable energies			
	> Scenario modelling of climate pathways together with Fraunhofer Society			
Risk Management	 Climate change fully integrated in Corporate Risk Management Physical risks assessed via risk maps based on regularly updated sources No material physical risks for Vonovia's properties identified 			
Metrics & Targets	 > 1.147 mn t CO₂e in portfolio in 2019 (scopes 1,2,3 acc. to GHG protocol) > Targets: > GHG neutral building stock until 2050 > CO₂-intensity of 30-35 kg/m²/a until 2030 			

Disclaimer					V	AIVONO
Highlights	Segments	NAV & Valuation	LTV & Financing	Guidance	Wrap-up	Appendix

This presentation has been specifically prepared by Vonovia SE and/or its affiliates (together, "Vonovia") for internal use. Consequently, it may not be sufficient or appropriate for the purpose for which a third party might use it.

This presentation has been provided for information purposes only and is being circulated on a confidential basis. This presentation shall be used only in accordance with applicable law, e.g. regarding national and international insider dealing rules, and must not be distributed, published or reproduced, in whole or in part, nor may its contents be disclosed by the recipient to any other person. Receipt of this presentation constitutes an express agreement to be bound by such confidentiality and the other terms set out herein.

This presentation includes statements, estimates, opinions and projections with respect to anticipated future performance of Vonovia ("forward-looking statements") which reflect various assumptions concerning anticipated results taken from Vonovia's current business plan or from public sources which have not been independently verified or assessed by Vonovia and which may or may not prove to be correct. Any forward-looking statements reflect current expectations based on the current business plan and various other assumptions and involve significant risks and uncertainties and should not be read as guarantees of future performance or results and will not necessarily be accurate indications of whether or not such results will be achieved. Any forward-looking statements only speak as at the date the presentation is provided to the recipient. It is up to the recipient of this presentation to make its own assessment of the validity of any forward-looking statements and assumptions and no liability is accepted by Vonovia in respect of the achievement of such forward-looking statements and assumptions.

Vonovia accepts no liability whatsoever to the extent permitted by applicable law for any direct, indirect or consequential loss or penalty arising from any use of this presentation, its contents or preparation or otherwise in connection with it.

No representation or warranty (whether express or implied) is given in respect of any information in this presentation or that this presentation is suitable for the recipient's purposes. The delivery of this presentation does not imply that the information herein is correct as at any time subsequent to the date hereof.

Vonovia has no obligation whatsoever to update or revise any of the information, forward-looking statements or the conclusions contained herein or to reflect new events or circumstances or to correct any inaccuracies which may become apparent subsequent to the date hereof.

This presentation does not, and is not intended to, constitute or form part of, and should not be construed as, an offer to sell, or a solicitation of an offer to purchase, subscribe for or otherwise acquire, any securities of the Company nor shall it or any part of it form the basis of or be relied upon in connection with or act as any inducement to enter into any contract or commitment or investment decision whatsoever.

This presentation is neither an advertisement nor a prospectus and is made available on the express understanding that it does not contain all information that may be required to evaluate, and will not be used by the attendees/recipients in connection with, the purchase of or investment in any securities of the Company. This presentation is selective in nature and does not purport to contain all information that may be required to evaluate the Company and/or its securities. No reliance may or should be placed for any purpose whatsoever on the information contained in this presentation, or on its completeness, accuracy or fairness.

This presentation is not directed to or intended for distribution to or use by, any person or entity that is a citizen or resident or located in any locality, state, country or other jurisdiction where such distribution, publication, availability or use would be contrary to law or regulation or which would require any registration or licensing within such jurisdiction.

Neither this presentation nor the information contained in it may be taken, transmitted or distributed directly or indirectly into or within the United States, its territories or possessions. This presentation is not an offer of securities for sale in the United States. The securities of the Company have not been and will not be registered under the US Securities Act of 1933, as amended (the "Securities Act") or with any securities regulatory authority of any state or other jurisdiction of the United States. Consequently, the securities of the Company may not be offered, sold, resold, transferred, delivered or distributed, directly or indirectly, into or within in the United States except pursuant to an exemption from, or in a transaction not subject to, the registration requirements of the Securities Act and in compliance with any applicable securities laws of any state or other jurisdiction of the United States unless registered under the Securities Act.

Tables and diagrams may include rounding effects. Per-share numbers for 2013 and 2014 are TERP-adjusted.